


Accessing Myhub

Myhub is publicly available at myhub.org. Learners should select the “Login” link located in the upper right corner of the Myhub home page to access the Myhub Login page.



Login Options

From the Login page, learners can access Myhub via single sign-on (SSO) integration with your institution's student portal and social login access.

The image shows the Myhub "Sign Up" page. At the top is the Myhub logo. Below it, the heading "Sign Up" is followed by the instruction: "Select one of the 3 options to begin creating your account. Please note, not all colleges participate with Myhub." The first option is "Enter your college name to see if it participates", which includes a text input field for "College name", a "NEXT" button, and a red arrow pointing left towards a building icon labeled "Your Institution's Secure Login". Below this is a horizontal line with "OR" in the center. The second option is "Use your Google or LinkedIn", which includes two buttons: "Sign In With Google" (with the Google logo) and "Sign In With LinkedIn" (with the LinkedIn logo). A red arrow points left from these buttons towards a building icon labeled "Social Login Options".

Single Sign-On Access


During your Myhub implementation, your institution created a single sign-on connection from your student portal to Myhub. By doing so, you can trust that the data of your students and alumni are secure, because access is controlled through use of your own identity management protocol.

Providing single sign-on from your institution's student portal allows students (and alumni, if they have access to the same secure portal) to access Myhub by 1) logging in to your student portal first, then selecting a secure link to access Myhub from within the student portal, or 2) logging in to your student portal from the public login page for Myhub at myhub.org (shown on previous page).

Social Login Access

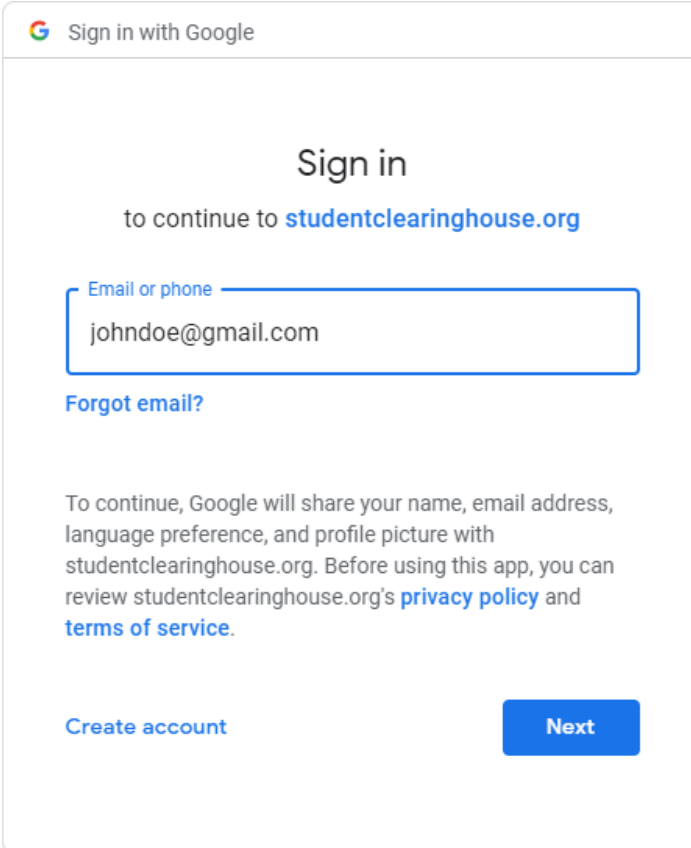
Many institutions revoke access to their student portal after a student is no longer enrolled at their institution. Since Myhub is meant to be accessed by learners no matter where they are in their education and career journey, Myhub can be accessed via the learner's social accounts with Google and LinkedIn. To ensure your learners' data remains protected, learners are challenged with a series of challenge questions based on their public record data (e.g., car loan data, credit bureau data, etc.) when logging in via either social login option.

To log in using Google or LinkedIn, the learner selects either the "Sign In With Google" or "Sign In With LinkedIn" button.



Google Login

If “Sign In With Google” is selected, the learner is instructed to sign in to their Google account.



Sign in with Google


Sign in
to continue to studentclearinghouse.org

Email or phone


[Forgot email?](#)

To continue, Google will share your name, email address, language preference, and profile picture with studentclearinghouse.org. Before using this app, you can review [studentclearinghouse.org's privacy policy](#) and [terms of service](#).


[Create account](#) [Next](#)

 Sign in with Google

Welcome

 johndoe@gmail.com

Enter your password

.....

To continue, Google will share your name, email address, language preference, and profile picture with studentclearinghouse.org. Before using this app, you can review studentclearinghouse.org's [privacy policy](#) and [terms of service](#).

[Forgot password?](#)

Next

LinkedIn Login

If "Sign In With LinkedIn" is selected, the learner is instructed to sign in to their LinkedIn account.

LinkedIn

Welcome Back

Don't miss your next opportunity. Sign in to stay updated on your professional world.

Email or Phone
johndoe@gmail.com

Password
••••••••

Show


Cancel

Sign in

[Forgot password?](#)

New to LinkedIn? [Join now](#)

17

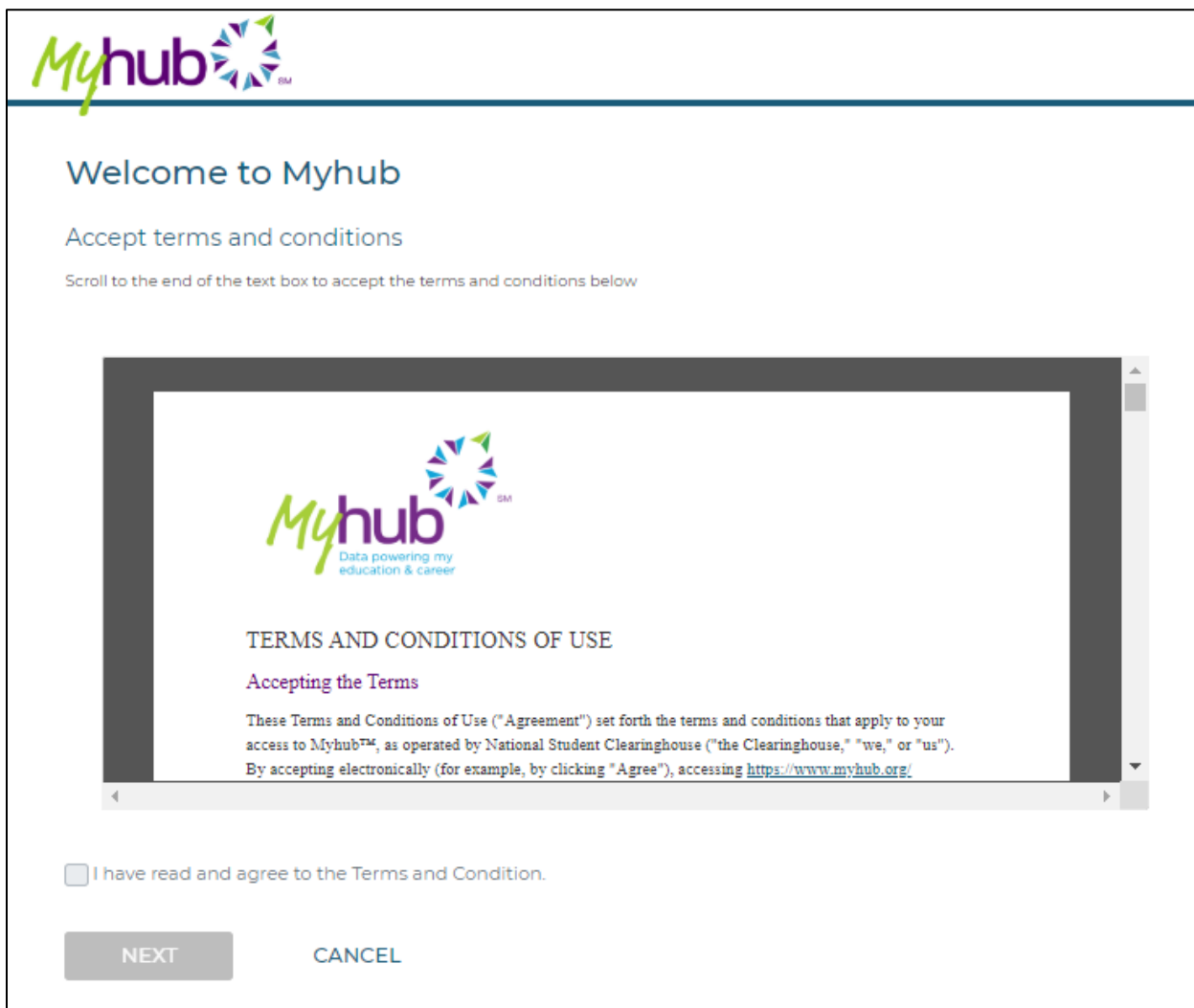


If the learner has never signed in to Myhub before, the learner is prompted to read and accept Myhub's ***Terms and Conditions of Use*** before proceeding.

If the learner has previously accessed Myhub and accepted its Terms and Conditions of Use, the learner is challenged by ***Multifactor Authentication (MFA)***.

Terms and Conditions of Use

Before being permitted to access Myhub for the first time, users are prompted to read and agree to Myhub's Terms and Conditions of Use. Whenever Myhub's Terms and Conditions of Use change, users are presented with the page so they can review and accept the latest version of the terms. When users encounter Myhub's Terms and Conditions of Use, they must read the terms then scroll to the bottom of the page to accept the terms before they can proceed.



The screenshot shows the Myhub login interface. At the top is the Myhub logo. Below it, the text "Welcome to Myhub" is displayed. Underneath, it says "Accept terms and conditions" and "Scroll to the end of the text box to accept the terms and conditions below". A large, scrollable text box contains the "TERMS AND CONDITIONS OF USE" section. The text inside the box includes the Myhub logo, the title "TERMS AND CONDITIONS OF USE", the subheading "Accepting the Terms", and the full text of the terms and conditions. At the bottom of the page, there is a checkbox labeled "I have read and agree to the Terms and Condition." and two buttons: "NEXT" and "CANCEL".

Myhub

Welcome to Myhub

Accept terms and conditions

Scroll to the end of the text box to accept the terms and conditions below

Myhub
Data powering my
education & career

TERMS AND CONDITIONS OF USE

Accepting the Terms

These Terms and Conditions of Use ("Agreement") set forth the terms and conditions that apply to your access to Myhub™, as operated by National Student Clearinghouse ("the Clearinghouse," "we," or "us"). By accepting electronically (for example, by clicking "Agree"), accessing <https://www.myhub.org/>

☐ I have read and agree to the Terms and Condition.

NEXT CANCEL

Sign Up (for Social Login Only)

The first time a Myhub account is accessed using the Google or LinkedIn login option, the learner encounters Myhub's Sign up page. The Sign up page allows the learner to identify him or herself so we can locate the unique identity associated with the learner's education records in the Clearinghouse database.



Sign up

We need to locate your student records. Please enter the required information, indicated by (*).

Email

john.doe@gmail.com

First Name*

John

Middle Name

Michael

Last Name*

Doe

Has your name changed since you attended college? ☐ Yes ☒ No

Date of Birth*

01/02/1990

Last Four of your Social Security

0000

Address 1*

123 Main St

Address 2

City*

Herndon

State

Virginia ▼

Zip/Postal Code*

20171

Phone*

(703) 742-4200


NEXT

CANCEL

Sign Up Errors

No Match Found – First Attempt

If the information provided does not locate a matching record in the Clearinghouse database, the learner is presented with an error message advising the information on the Account Registration page be changed, so we can attempt to locate a matching record in the Clearinghouse database using additional or modified information.




Please change or update any information to help us find you.

Sign up

We need to locate your student records. Please enter the required information, indicated by (*).

No Match Found – Second Attempt

If the information provided in the second attempt does not locate a matching record, an error message is presented stating that, as a security precaution, the learner is not permitted to attempt to access Myhub for 24 hours.

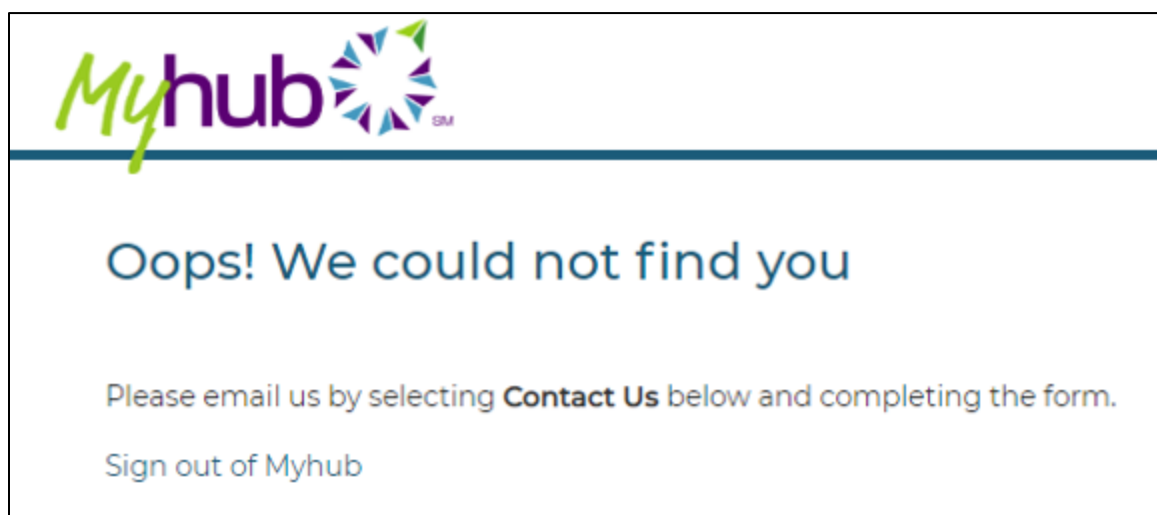


This account has been locked for 24 hours

To protect user information, we lock this account. You may try again after 24 hours.

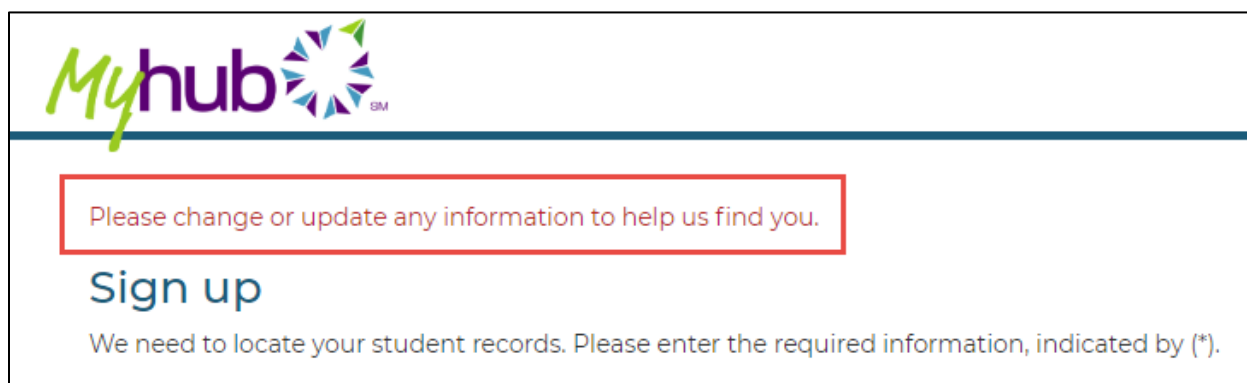
[Sign out of Myhub](#)

After 24 hours have passed, the learner can return and make two final attempts to access Myhub. If the learner continues to provide information that does not identify the learner's records in our system, an error message is displayed prompting the learner to contact the Clearinghouse so can we research the matter and provide assistance.



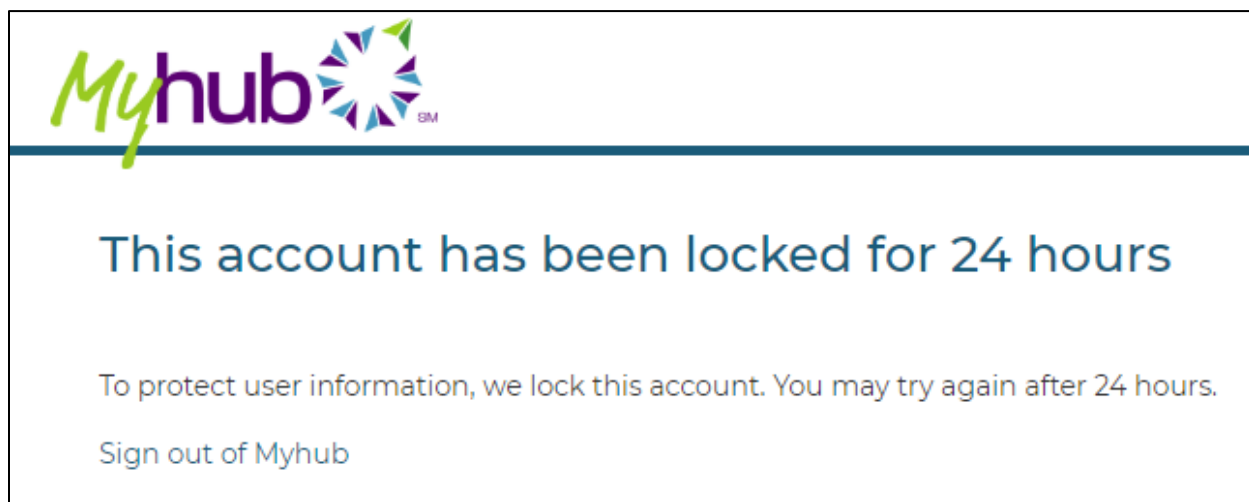
Multiple Matches Found – First Attempt

If the information provided locates more than one potential matching record in the Clearinghouse database, the learner is prompted to complete the Sign up page again with new or additional information. We will attempt to locate a single matching record in our database with the additional or modified information.

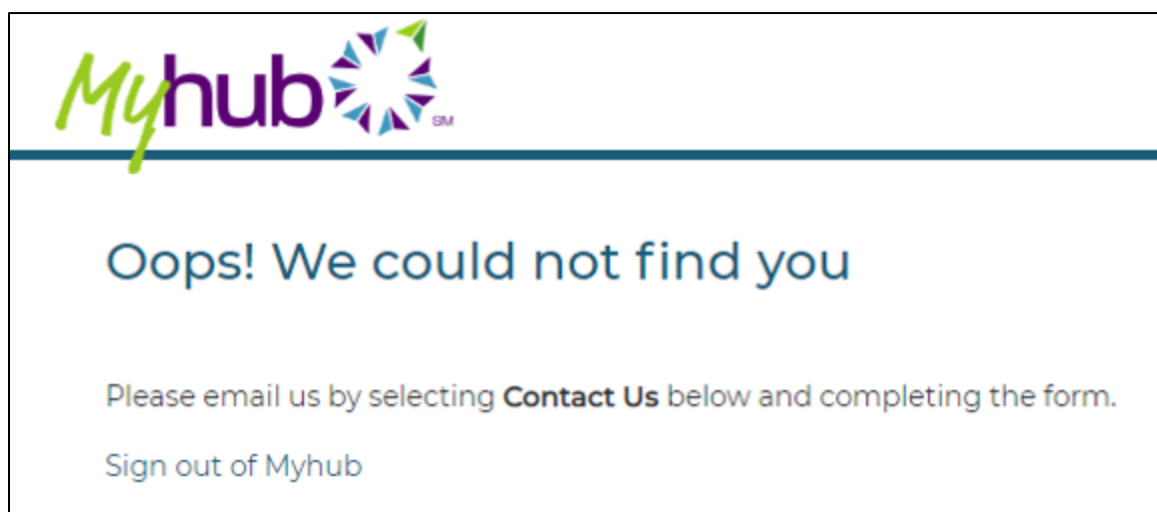


Multiple Matches Found – Second Attempt

If the information provided in the second attempt does not locate a unique matching record, an error message is presented stating that, as a security precaution, the learner is not permitted to attempt to access Myhub for 24 hours.



After 24 hours have passed, the learner can return for two final attempts to access Myhub. If the learner continues to provide information that does not identify a unique learner's records in our system, an error message is displayed prompting the learner to contact the Clearinghouse so we can research the matter and provide assistance.




Account Registration Success

If the information provided identifies a unique identity in the Clearinghouse database, the learner will proceed to the identity proofing process.

Identity Proofing (for Social Login Only)

In order to protect the academic record data of learners, social login users are challenged with a series of identity proofing questions to ensure that the user accessing a learner's records in Myhub is the learner. To prevent fraudulent activity, the challenge questions are timed and randomized.



Please Verify your Identity

- Answer 4 questions correctly
- Respond to each question within 2 minutes
- 1 question can be skipped
- You will be locked out of this process for 24 hours if you are unable to answer a 4 question correctly

NEXT CANCEL

Multifactor Authentication (MFA)

When accessing Myhub for the first time, the user is prompted to establish multifactor authentication by providing a mobile phone number to receive a security code via SMS text now and upon any future attempts to access Myhub.

Myhub Data Sources

Myhub provides learners with access to different features and components related to their education record provided by colleges and universities participating in the following services from the Clearinghouse and its partners.


Myhub Page/Feature	Service Participation	Service Provider
Academic Perks button	Myhub	National Student Clearinghouse
Colleges Attended	Enrollment Reporting, DegreeVerify, or Reverse Transfer	National Student Clearinghouse
Courses	Reverse Transfer	National Student Clearinghouse
Credentials	Credly's Acclaim platform	Credly
Degrees Earned	DegreeVerify	National Student Clearinghouse
Enrollment Certificate button	Enrollment Reporting	National Student Clearinghouse
Enrollment History	Enrollment Reporting	National Student Clearinghouse
Get CeDiploma	CeDiploma	Paradigm, Inc.
Transcript button	Transcript Ordering	National Student Clearinghouse

Navigating Myhub


This section walks through Myhub and the various features that may be presented to your learners.

Myhub Home Page


When learners access their Myhub account, the first page encountered is their Myhub Home page. The Myhub Home page provides the learner with quick access to actions they can take with their Myhub account and a high-level view of the learner's verified record.


[Help](#)
[Sign Out](#)


Hi DARIUS, welcome to Myhub




Enrollment
Certificate




Transcript




Academic Perks




Degrees Earned




Bachelor of Arts
Award Date: 2018-05-14




[See All Degrees Earned >](#)



Colleges Attended




SAMPLE UNIVERSITY
Contact: Student Services
Email: StudentServices@su.edu



HOMETOWN UNIVERSITY
Contact: Student Services
Email: StudentServices@hometown.edu


[See All Colleges Attended >](#)



Enrollment History

SAMPLE UNIVERSITY	2017-02-01 - 2017-08-25
SAMPLE UNIVERSITY	2016-03-01 - 2016-06-15
SAMPLE UNIVERSITY	2015-03-03 - 2015-06-16
SAMPLE UNIVERSITY	2014-03-06 - 2014-08-02
HOMETOWN UNIVERSITY	2012-01-01 - 2012-04-30


[See All Enrollment History >](#)



Courses


PRECALCULUS	D	3 Credits
CALCULUS III	A	3 Credits
CALCULUS II	C	4 Credits
LINEAR ALGEBRA	A	3 Credits
ACCELERATED CALCULUS I	A	1 Credits
ABSTRACT ALGEBRA	C	3 Credits

[See All Courses >](#)




Credentials

Last Updated on 06/29/2020




Acclaim Ambassador
Acclaim



Test Badge
NSC

[Sync on Credly](#)

[See All Credentials >](#)



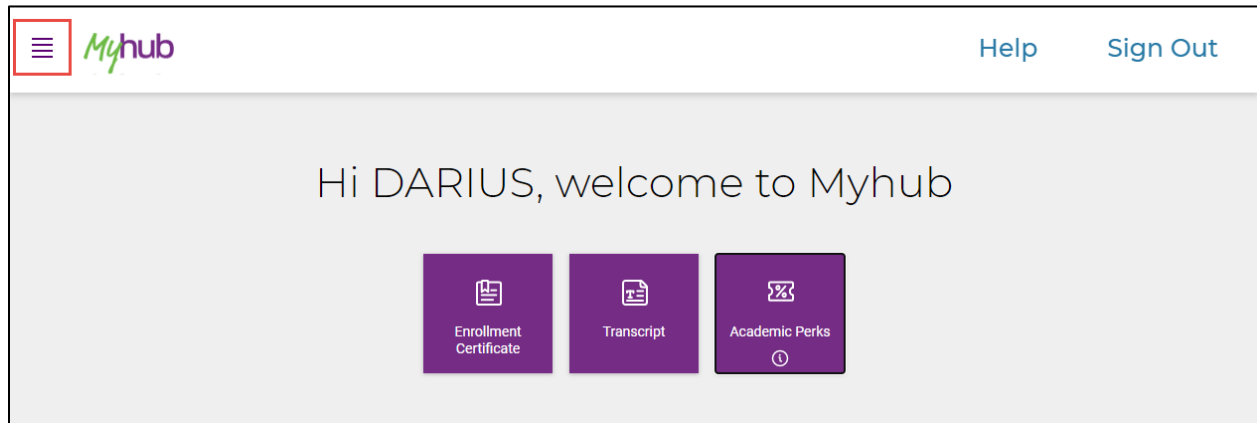
©2020 National Student Clearinghouse. All Rights Reserved.

[Contact Us](#) | [Terms of Use](#) | [Privacy Policy](#)

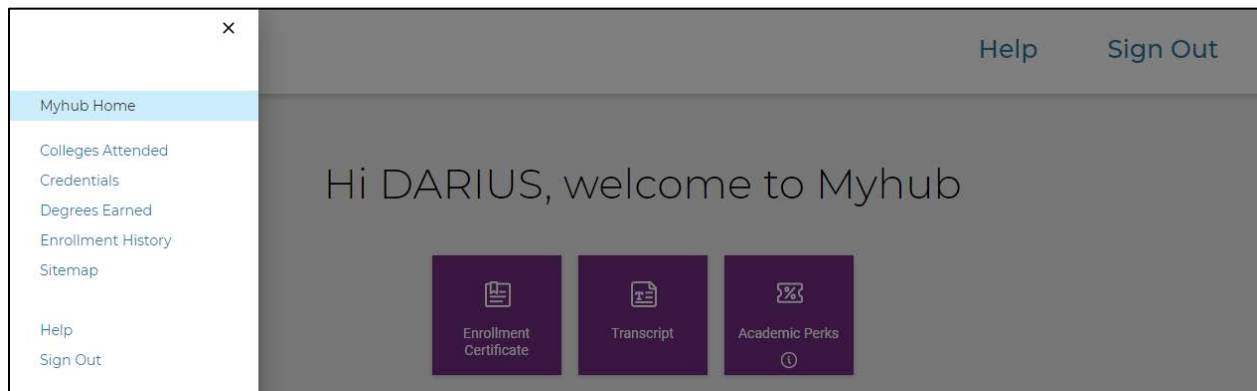
Each section of the Myhub Home page includes a link in the lower right corner that allows the learner to access a detail page with complete record information from participating institutions related to that Myhub section. Each Myhub section is described in detail on the following pages.

Global Menu

Starting in the upper left corner of Myhub, users are presented with a global menu option.



When the menu option is selected, a navigation menu appears on the left side of the page.



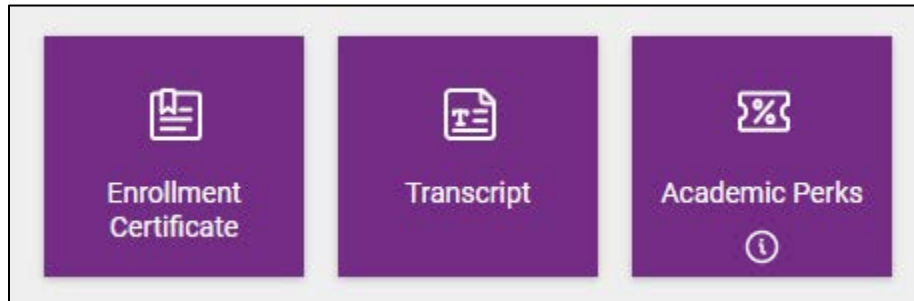
The first menu option, Myhub Home, allows the user to easily navigate back to his or her Myhub Home page from any other Myhub page.

The next set of menu options provide easy navigation to each of Myhub's distinct pages. These pages can also be accessed by selecting the links available in each section of the user's Myhub Home page, as will be discussed later in this document.

To close the menu, select the "X" button in the upper right corner of the menu.

Action Buttons

At the top of the Myhub home page, users are provided with access to action buttons which allow the user to quickly put access to their learning record to meaningful use.




With the action buttons, users can:

- Generate and download an Enrollment or Advanced Registration certificate
- Order their official transcript from their current or former college or university
- Access student discounts from many popular merchants at AcademicPerks.org

Enrollment Certificate

Selecting the Enrollment Certificate action button will navigate the user to the Enrollment History page. On the Enrollment History page, users are presented with a “Download Enrollment Certificate” button to the right of each prior or current institution’s name.



Enrollment History

Select the "Download Enrollment Certificate" option to obtain an Advanced Registration certificate, a Current Enrollment certificate, or an All Enrollment Certificate.
You won't see advanced enrollment record if your school doesn't provide this option.

SAMPLE UNIVERSITY

Download Enrollment Certificate ▾

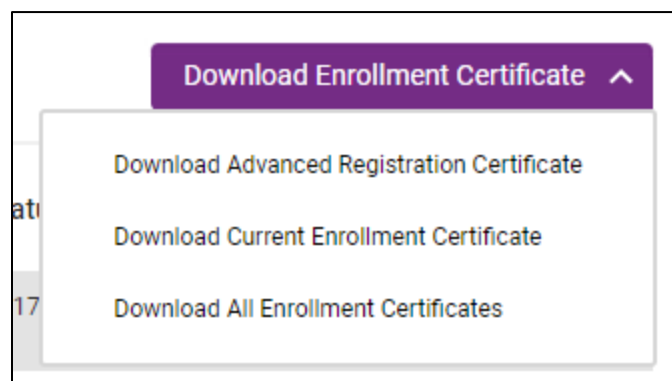
Term Start Date	Term End Date	Enrollment Status	Status Effective Date	Date Certified
2017-02-01	2017-08-25	Full Time	2017-08-25	2017-08-26
2016-03-01	2016-06-15	Full Time	2016-06-15	2016-06-18
2015-03-03	2015-06-16	Full Time	2015-06-16	2015-06-17
2014-03-06	2014-08-02	Full Time	2014-08-02	2014-08-03

HOMETOWN UNIVERSITY

Download Enrollment Certificate ▾

Term Start Date	Term End Date	Enrollment Status	Status Effective Date	Date Certified
2012-01-01	2012-04-30	Full Time	2012-04-30	2012-04-30

The user should select the "Download Enrollment Certificate" button for the institution they require an enrollment certificate. Once selected, the user will be presented with options to specify which type of enrollment certificate they require.



Download Advanced Registration Certificate

The “Download Advanced Registration Certificate” option will only be presented to the user for your institution if your institution decides to provide the Advanced Registration certificate to students.

To change your Myhub service options to provide or remove the Advanced Registration certificate option and to edit the configurable Advanced Registration certificate statement at the bottom of this certificate, please have a Myhub Administrator at your institution contact our Implementations team at Implementations@studentclearinghouse.org.

Download Current Enrollment Certificate

The “Download Current Enrollment Certificate” option is always available to Myhub users. The Current Enrollment certificate reports only the student’s latest term information, excluding all prior terms.

Download All Enrollment Certificate

The “Download All Enrollment Certificate” option is always available to Myhub users. The All Enrollment certificate reports the final status for all terms the student was enrolled at your institution.


Transcript

The “Transcript” action button directs the user to the Clearinghouse’s Next Generation Transcript Ordering Experience.

Note: Even if your institution does not participate in the Clearinghouse’s Transcript Ordering solution, the “Transcripts” action button is displayed.

Once in Transcript Ordering, the user is prompted to select the school from which they wish to order their transcript. When the user reaches the Personal Information page, the user will see certain personal information fields pre-populated with known identifying information associated with the user's Myhub account.

Transcript Ordering Center

 Hometown University

Help

0

1 Enter Personal Information

2 Select Transcript and Delivery Details

3 Confirm Order and Checkout

Enter Personal Information

Personal Information All fields required, unless otherwise indicated

First Name
Jane

Middle Name
(Optional)

Last Name
Tester

Date of Birth
02/02/1988
MM/DD/YYYY

Has your name changed since attending school?
YES NO

Student Identification Information One of the following is required

Hometown ID
123456789
Dashes are not allowed

Confirm Hometown ID
123456789
Dashes are not allowed

OR

Social Security Number
xxx-xx-xxxx

Confirm Social Security Number
xxx-xx-xxxx

Are you currently enrolled at Hometown University - VA? YES NO

Did you attend Hometown University prior to 1990? YES NO

Note: Electronic delivery is not available if you attended prior to the date above.

Year From
2007
YYYY

Year To
2011
YYYY

CANCEL ORDER

CONTINUE >

Myhub can pre-populate up to 14 distinct personal identifiers on the Personal Information page.

Fields that can be pre-populated include:

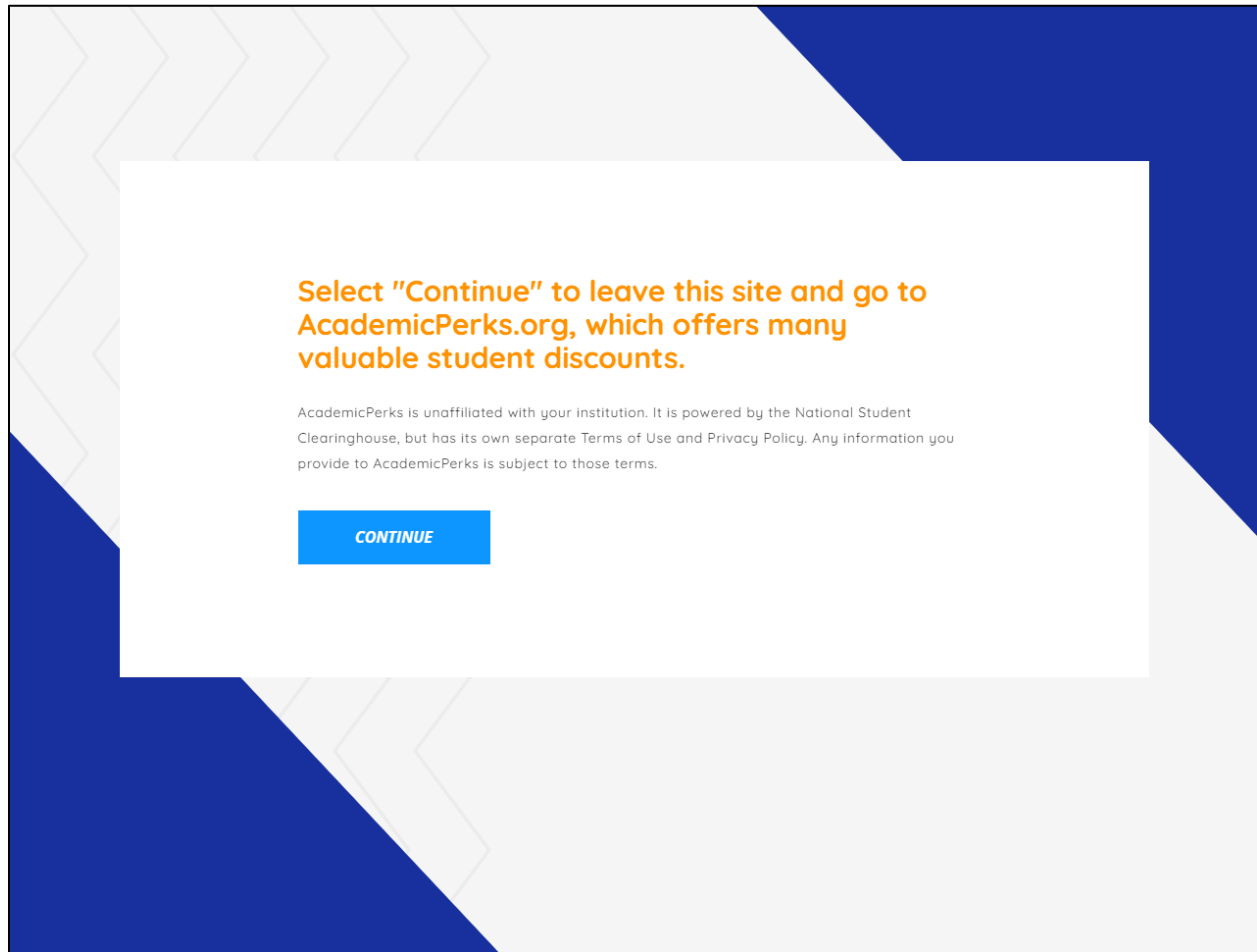
- First Name
- Middle Name
- Last Name
- Previous First Name
- Previous Last Name
- Date of Birth
- Street Address 1
- Street Address 2
- City
- State
- Zip Code
- Country
- Email
- Phone

The user can edit any of the pre-populated information, if needed.

Academic Perks


The “Academic Perks” action button provides students with easy access to exclusive student discounts from many popular merchants at AcademicPerks.org.

Users will be presented with a splash page explaining that they are leaving Myhub to explore discounts at AcademicPerks.org after selecting the “Academic Perks” action button.




Degrees Earned


The Degrees Earned section on Myhub Home displays up to two degrees earned by the user from institutions participating in Myhub and DegreeVerify. However, the user can view all the degrees they earned at participating Myhub institutions by selecting "See All Degrees Earned" at the bottom of the Degrees Earned section.


[Help](#)
[Sign Out](#)


Hi DARIUS, welcome to Myhub




Enrollment
Certificate




Transcript




Academic Perks




Degrees Earned




Bachelor of Arts
Award Date: 2018-05-14




[See All Degrees Earned >](#)



Colleges Attended




SAMPLE UNIVERSITY
Contact: Student Services
Email: StudentServices@su.edu



HOMETOWN UNIVERSITY
Contact: Student Services
Email: StudentServices@hometown.edu


[See All Colleges Attended >](#)



Enrollment History

SAMPLE UNIVERSITY	Full Time	2017-02-01 -2017-08-25
SAMPLE UNIVERSITY	Full Time	2016-03-01 -2016-06-15
SAMPLE UNIVERSITY	Full Time	2015-03-03 -2015-06-16
SAMPLE UNIVERSITY	Full Time	2014-03-06 -2014-08-02
HOMETOWN UNIVERSITY	Full Time	2012-01-01 -2012-04-30


[See All Enrollment History >](#)



Courses


PRECALCULUS	D	3 Credits
CALCULUS III	A	3 Credits
CALCULUS II	C	4 Credits
LINEAR ALGEBRA	A	3 Credits
ACCELERATED CALCULUS I	A	1 Credits
ABSTRACT ALGEBRA	C	3 Credits

[See All Courses >](#)




Credentials

Last Updated on 06/29/2020




Acclaim Ambassador
Acclaim



Test Badge
NSC

[Sync on Credly](#)

[See All Credentials >](#)





©2020 National Student Clearinghouse. All Rights Reserved.


[Contact Us](#) | [Terms of Use](#) | [Privacy Policy](#)

Get CeDiploma

If your institution participates in CeDiploma, a certified electronic diploma service offered by our partner Paradigm, Inc., a thumbnail image of the user's diploma and a "Get CeDiploma" link is presented to the right of the degree details reported in the Degrees Earned section.

 **Degrees Earned**

 Bachelor of Arts
Award Date: 2018-05-14


[Get CeDiploma](#)


[See All Degrees Earned >](#)

When "Get CeDiploma" is selected, the user is re-directed to CeCredential Trust to retrieve their CeDiploma from Paradigm, Inc. The CeDiploma can be downloaded from CeCredential Trust and shared with employers and others seeking to verify the credential the learner attests to have earned.


Colleges Attended


The Colleges Attended section presents the learner with a preview of the colleges and universities they previously attended or currently attend, so long as the institution participates in Myhub and Enrollment Reporting, DegreeVerify, or Reverse Transfer.


The contact information provided by the institution during implementation is displayed under its name. If the learner has any questions about their information from your institution displayed on Myhub, they will contact you at the information you provided. To request changes to your publicized contact, please see the ***Myhub Publicized Contact*** section.


 [Help](#) [Sign Out](#)



Hi DARIUS, welcome to Myhub

 Enrollment Certificate


 Transcript


 Academic Perks


 Degrees Earned

 Bachelor of Arts
Award Date: 2018-05-14



[See All Degrees Earned >](#)

 Colleges Attended

 SAMPLE UNIVERSITY
Contact: Student Services
Email: StudentServices@su.edu


 HOMETOWN UNIVERSITY
Contact: Student Services
Email: StudentServices@hometown.edu

[See All Colleges Attended >](#)

 Enrollment History


SAMPLE UNIVERSITY	Full Time	2017-02-01 -2017-08-25
SAMPLE UNIVERSITY	Full Time	2016-03-01 -2016-06-15
SAMPLE UNIVERSITY	Full Time	2015-03-03 -2015-06-16
SAMPLE UNIVERSITY	Full Time	2014-03-06 -2014-08-02
HOMETOWN UNIVERSITY	Full Time	2012-01-01 -2012-04-30

[See All Enrollment History >](#)


 Courses


PRECALCULUS	D	3 Credits
CALCULUS III	A	3 Credits
CALCULUS II	C	4 Credits
LINEAR ALGEBRA	A	3 Credits
ACCELERATED CALCULUS I	A	1 Credits
ABSTRACT ALGEBRA	C	3 Credits

[See All Courses >](#)

 Credentials

Last Updated on 06/29/2020

 Acclaim Ambassador
Acclaim

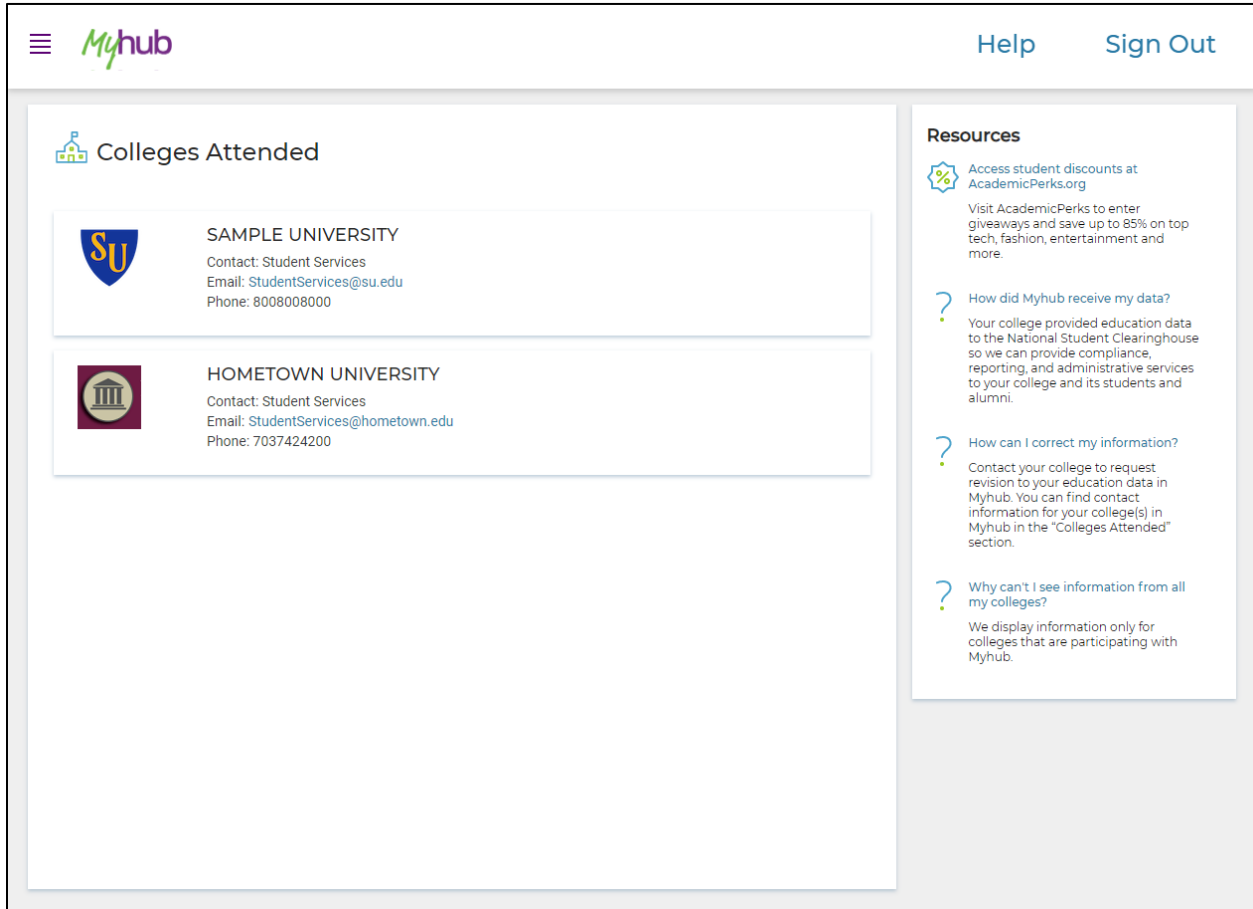
 Test Badge
NSC

[Sync on Credly](#)

[See All Credentials >](#)

 ©2020 National Student Clearinghouse. All Rights Reserved. [Contact Us](#) | [Terms of Use](#) | [Privacy Policy](#)

To view all institutions attended, the learner can select the “See All Colleges Attended” link at the bottom of the Colleges Attended section.



The screenshot displays the Myhub user interface. At the top left is the Myhub logo, and at the top right are links for 'Help' and 'Sign Out'. The main content area is titled 'Colleges Attended' and features two university entries:


- SAMPLE UNIVERSITY**
Contact: Student Services
Email: StudentServices@su.edu
Phone: 8008008000
- HOMETOWN UNIVERSITY**
Contact: Student Services
Email: StudentServices@hometown.edu
Phone: 7037424200

On the right side, there is a 'Resources' sidebar with three items:


- Access student discounts at AcademicPerks.org**
Visit AcademicPerks to enter giveaways and save up to 85% on top tech, fashion, entertainment and more.
- How did Myhub receive my data?**
Your college provided education data to the National Student Clearinghouse so we can provide compliance, reporting, and administrative services to your college and its students and alumni.
- How can I correct my information?**
Contact your college to request revision to your education data in Myhub. You can find contact information for your college(s) in Myhub in the “Colleges Attended” section.
- Why can't I see information from all my colleges?**
We display information only for colleges that are participating with Myhub.


Enrollment History


The Enrollment History section displays a preview of the learner’s term-by-term enrollment history from institutions participating in Myhub and Enrollment Reporting.


 [Help](#) [Sign Out](#)



Hi DARIUS, welcome to Myhub

 Enrollment Certificate


 Transcript


 Academic Perks


 Degrees Earned

 Bachelor of Arts
Award Date: 2018-05-14



[See All Degrees Earned >](#)

 Colleges Attended

 SAMPLE UNIVERSITY
Contact: Student Services
Email: StudentServices@su.edu


 HOMETOWN UNIVERSITY
Contact: Student Services
Email: StudentServices@hometown.edu

[See All Colleges Attended >](#)

 Enrollment History


SAMPLE UNIVERSITY	Full Time	2017-02-01 -2017-08-25
SAMPLE UNIVERSITY	Full Time	2016-03-01 -2016-06-15
SAMPLE UNIVERSITY	Full Time	2015-03-03 -2015-06-16
SAMPLE UNIVERSITY	Full Time	2014-03-06 -2014-08-02
HOMETOWN UNIVERSITY	Full Time	2012-01-01 -2012-04-30

[See All Enrollment History >](#)

 Courses


PRECALCULUS	D	3 Credits
CALCULUS III	A	3 Credits
CALCULUS II	C	4 Credits
LINEAR ALGEBRA	A	3 Credits
ACCELERATED CALCULUS I	A	1 Credits
ABSTRACT ALGEBRA	C	3 Credits


[See All Courses >](#)

 Credentials

[Sync on Credly](#)

Last Updated on 06/29/2020

 Acclaim Ambassador
Acclaim

 Test Badge
NSC


[See All Credentials >](#)

 National Student
Clearinghouse®


©2020 National Student Clearinghouse. All Rights Reserved.

[Contact Us](#) | [Terms of Use](#) | [Privacy Policy](#)

The Enrollment History page displays the learner's complete enrollment history with each institution previously attended, as long as the institutions participate in Myhub and Enrollment Reporting. The learner's enrollment history is grouped by institution on this page.



HelpSign Out



Enrollment History

Select the "Download Enrollment Certificate" option to obtain an Advanced Registration certificate, a Current Enrollment certificate, or an All Enrollment Certificate.
You won't see advanced enrollment record if your school doesn't provide this option.

SAMPLE UNIVERSITY

Download Enrollment Certificate ▾


Term Start Date	Term End Date	Enrollment Status	Status Effective Date	Date Certified
2017-02-01	2017-08-25	Full Time	2017-08-25	2017-08-26
2016-03-01	2016-06-15	Full Time	2016-06-15	2016-06-18
2015-03-03	2015-06-16	Full Time	2015-06-16	2015-06-17
2014-03-06	2014-08-02	Full Time	2014-08-02	2014-08-03


HOMETOWN UNIVERSITY


Download Enrollment Certificate ▾

Term Start Date	Term End Date	Enrollment Status	Status Effective Date	Date Certified
2012-01-01	2012-04-30	Full Time	2012-04-30	2012-04-30
2011-09-01	2011-12-28	Full Time	2011-12-28	2011-12-29
2011-05-12	2011-08-12	Full Time	2011-08-12	2012-08-13
2010-01-04	2010-05-01	Full Time	2010-05-01	2010-05-02

FAQs

 [How do I download my Enrollment Certificate?](#)
Click on "Download Enrollment Certificate," then select the type of certificate you need. The certificate will be generated and display in your browser. Login with your Credly's Acclaim platform credentials to view all your public badges. [Learn more](#)

 [How did Myhub receive my data?](#)
The Clearinghouse received these education records as a trusted agent of your college or university. The education records we received are used to provide compliance, reporting, and administrative services to your institution and its students and alumni. [Learn more](#)


 [Why can't I see data from all my colleges?](#)
Information is only displayed for colleges that participate in Myhub.

The Enrollment History page also provides learners with access to Enrollment and Advanced Registration Certificates for each of their former and current institutions. To learn more about these certificates, see the **Enrollment Certificate** section.


Courses

The Courses section is presented to the learner if 1) any of their previous institutions participate in Myhub and Reverse Transfer, 2) if one of their institutions submitted course and grade data for the learner, and 3) if one of their institutions opted to make Reverse Transfer data available to their students in Myhub.


To learn more about toggling Reverse Transfer data on or off in Myhub, see ***Display Reverse Transfer data in the Courses section.***


[Help](#)
[Sign Out](#)


Hi DARIUS, welcome to Myhub




Enrollment Certificate




Transcript



Academic Perks





Degrees Earned




Bachelor of Arts

Award Date: 2018-05-14






Colleges Attended




SAMPLE UNIVERSITY

Contact: Student Services
Email: StudentServices@su.edu




HOMETOWN UNIVERSITY

Contact: Student Services
Email: StudentServices@hometown.edu




Enrollment History

SAMPLE UNIVERSITY	2017-02-01 - 2017-08-25
SAMPLE UNIVERSITY	2016-03-01 - 2016-06-15
SAMPLE UNIVERSITY	2015-03-03 - 2015-06-16
SAMPLE UNIVERSITY	2014-03-06 - 2014-08-02
HOMETOWN UNIVERSITY	2012-01-01 - 2012-04-30




Courses

PRECALCULUS	D	3 Credits
CALCULUS III	A	3 Credits
CALCULUS II	C	4 Credits
LINEAR ALGEBRA	A	3 Credits
ACCELERATED CALCULUS I	A	1 Credits
ABSTRACT ALGEBRA	C	3 Credits




Credentials

Last Updated on 06/29/2020



Acclaim Ambassador
Acclaim




Test Badge
NSC

©2020 National Student Clearinghouse. All Rights Reserved.

[Contact Us](#) | [Terms of Use](#) | [Privacy Policy](#)

If course and grade data for the learner was not provided by any of their former institutions through Reverse Transfer, the Courses section is not presented to the learner. Instead, the Credentials section is enlarged to take up the space otherwise used by the Courses section.

The Courses page shows more information about each course reported by the learner's former institutions if the institutions participate in Myhub and Reverse Transfer.

 **Courses**

HOMETOWN UNIVERSITY


2018
Hide Courses

Course Desc	Semester	Begin/End/Date	Grade	Effective Date	Course Exchange	Credits
PRECALCULUS MATH 1330	20180821-20181213	2018-08-21 2018-12-13	D	2018-12-17	HOMETOWN UNIVERSITY	3 Credits
CALCULUS III MATH 2433	20180821-20181213	2018-08-21 2018-12-13	A	2018-12-17	HOMETOWN UNIVERSITY	3 Credits
CALCULUS II MATH 1432	20180821-20181213	2018-08-21 2018-12-13	C	2018-12-17	HOMETOWN UNIVERSITY	4 Credits

Credentials

The Credentials section enables learners to link their account with Credly's Acclaim platform to their Myhub learner record. This displays the learner's validated digital credentials, hosted on Credly's Acclaim platform, in Myhub with the rest of their validated education record.

Credly hosts industry-issued digital credentials from many notable businesses that certify learning achievements, including Microsoft, IBM, Oracle, and Adobe.



[Help](#)
[Sign Out](#)

Hi DARIUS, welcome to Myhub


Enrollment Certificate

Transcript


Academic Perks




Degrees Earned




Bachelor of Arts
Award Date: 2018-05-14




[See All Degrees Earned >](#)



Colleges Attended




SAMPLE UNIVERSITY
Contact: Student Services
Email: StudentServices@su.edu



HOMETOWN UNIVERSITY
Contact: Student Services
Email: StudentServices@hometown.edu


[See All Colleges Attended >](#)



Enrollment History

SAMPLE UNIVERSITY	Full Time	2017-02-01 -2017-08-25
SAMPLE UNIVERSITY	Full Time	2016-03-01 -2016-06-15
SAMPLE UNIVERSITY	Full Time	2015-03-03 -2015-06-16
SAMPLE UNIVERSITY	Full Time	2014-03-06 -2014-08-02
HOMETOWN UNIVERSITY	Full Time	2012-01-01 -2012-04-30


[See All Enrollment History >](#)



Courses


PRECALCULUS	D	3 Credits
CALCULUS III	A	3 Credits
CALCULUS II	C	4 Credits
LINEAR ALGEBRA	A	3 Credits
ACCELERATED CALCULUS I	A	1 Credits
ABSTRACT ALGEBRA	C	3 Credits

[See All Courses >](#)




Credentials

Last Updated on 06/29/2020




Acclaim Ambassador
Acclaim



Test Badge
NSC

[Sync on Credly](#)

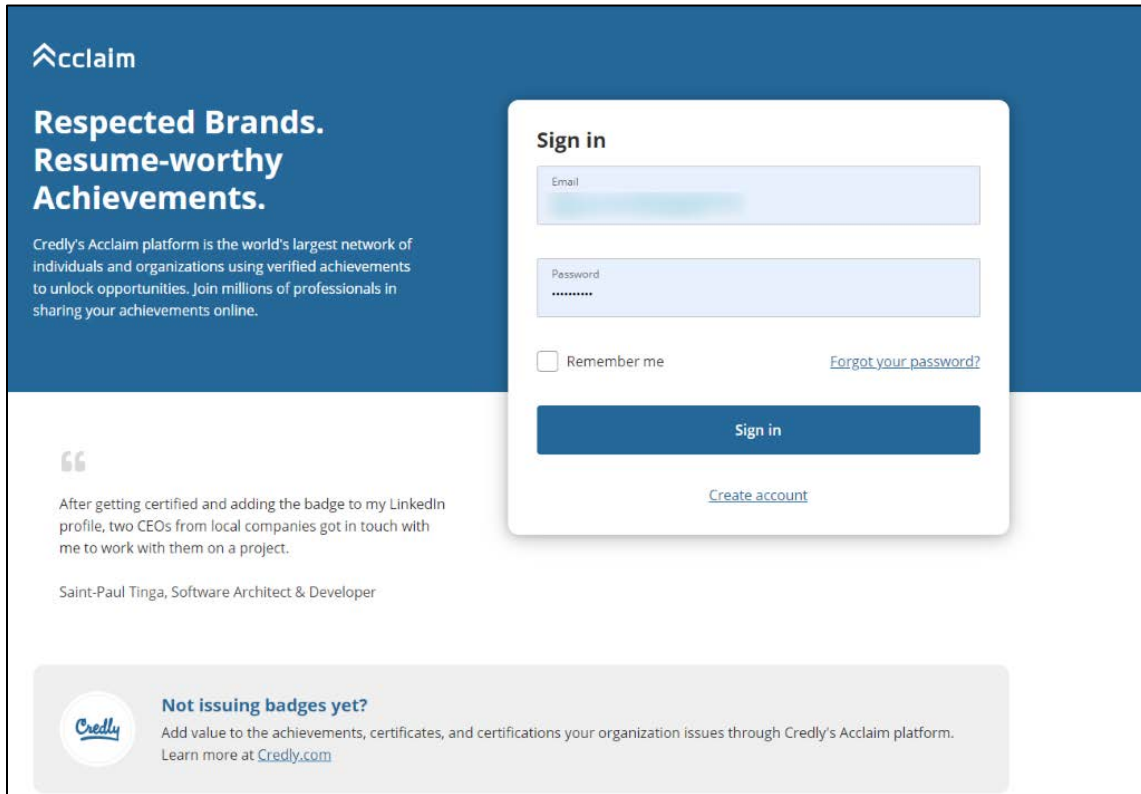
[See All Credentials >](#)



©2020 National Student Clearinghouse. All Rights Reserved.

[Contact Us](#) | [Terms of Use](#) | [Privacy Policy](#)

The user simply selects the “Sign In” button in the Credentials section to connect their account on Credly’s Acclaim platform with Myhub. This takes the user to the login page for Credly’s Acclaim platform.



The screenshot shows the Credly Acclaim login interface. On the left, a blue header contains the Acclaim logo and the text "Respected Brands. Resume-worthy Achievements." Below this, a paragraph describes the platform as the world's largest network of individuals and organizations using verified achievements. A quote from Saint-Paul Tinga, Software Architect & Developer, is also present. On the right, a white "Sign in" modal box is overlaid, featuring input fields for Email and Password, a "Remember me" checkbox, a "Forgot your password?" link, a "Sign in" button, and a "Create account" link. At the bottom, a grey banner asks "Not issuing badges yet?" and provides information about adding value to achievements through the platform, with a link to Credly.com.

acclaim

**Respected Brands.
Resume-worthy
Achievements.**

Credly's Acclaim platform is the world's largest network of individuals and organizations using verified achievements to unlock opportunities. Join millions of professionals in sharing your achievements online.

“

After getting certified and adding the badge to my LinkedIn profile, two CEOs from local companies got in touch with me to work with them on a project.

Saint-Paul Tinga, Software Architect & Developer

Sign in

Email

Password

☐ Remember me [Forgot your password?](#)


Sign in

[Create account](#)


Not issuing badges yet?


Add value to the achievements, certificates, and certifications your organization issues through Credly's Acclaim platform. Learn more at [Credly.com](https://credly.com)


The user should sign in using their login credentials to Credly's Acclaim platform. The user is then re-directed back to Myhub where they will see all their public badges from Credly's Acclaim platform displayed in the Credentials section.



[Help](#)
[Sign Out](#)


Hi DARIUS, welcome to Myhub


Enrollment Certificate



Transcript



Academic Perks



Degrees Earned


Bachelor of Arts
Award Date: 2018-05-14
[Get CeDiploma](#)


[See All Degrees Earned >](#)


Colleges Attended


SAMPLE UNIVERSITY
Contact: Student Services
Email: StudentServices@su.edu



HOMETOWN UNIVERSITY
Contact: Student Services
Email: StudentServices@hometown.edu

[See All Colleges Attended >](#)


Enrollment History


SAMPLE UNIVERSITY	Full Time	2017-02-01 - 2017-08-25
SAMPLE UNIVERSITY	Full Time	2016-03-01 - 2016-06-15
SAMPLE UNIVERSITY	Full Time	2015-03-03 - 2015-06-16
SAMPLE UNIVERSITY	Full Time	2014-03-06 - 2014-08-02
HOMETOWN UNIVERSITY	Full Time	2012-01-01 - 2012-04-30

[See All Enrollment History >](#)


Courses


PRECALCULUS	D	3 Credits
CALCULUS III	A	3 Credits
CALCULUS II	C	4 Credits
LINEAR ALGEBRA	A	3 Credits
ACCELERATED CALCULUS I	A	1 Credits
ABSTRACT ALGEBRA	C	3 Credits


[See All Courses >](#)


Credentials


[Sync on Credly](#)

Last Updated on 06/29/2020


Acclaim Ambassador
Acclaim


Test Badge
NSC

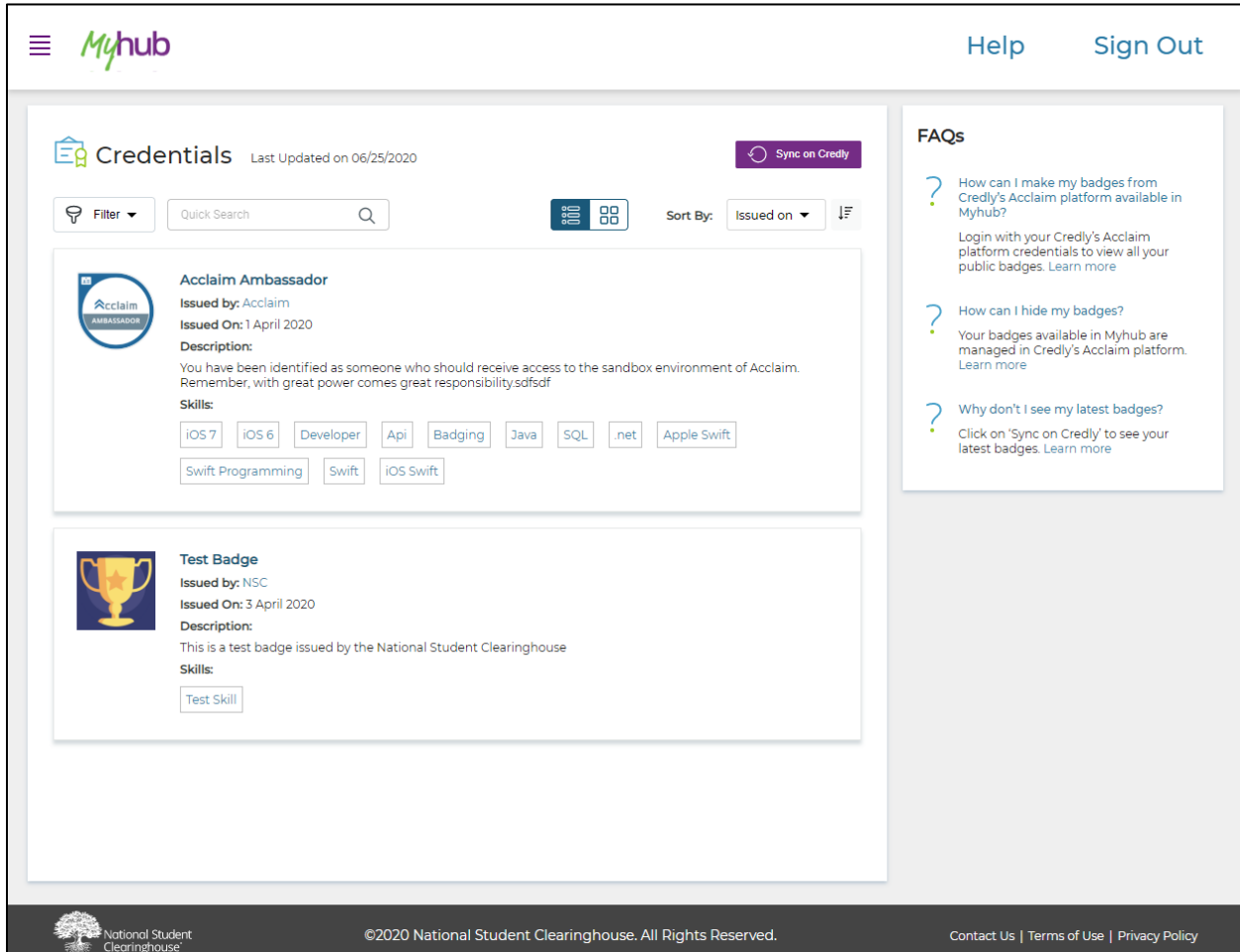
[See All Credentials >](#)



©2020 National Student Clearinghouse. All Rights Reserved.

[Contact Us](#) | [Terms of Use](#) | [Privacy Policy](#)

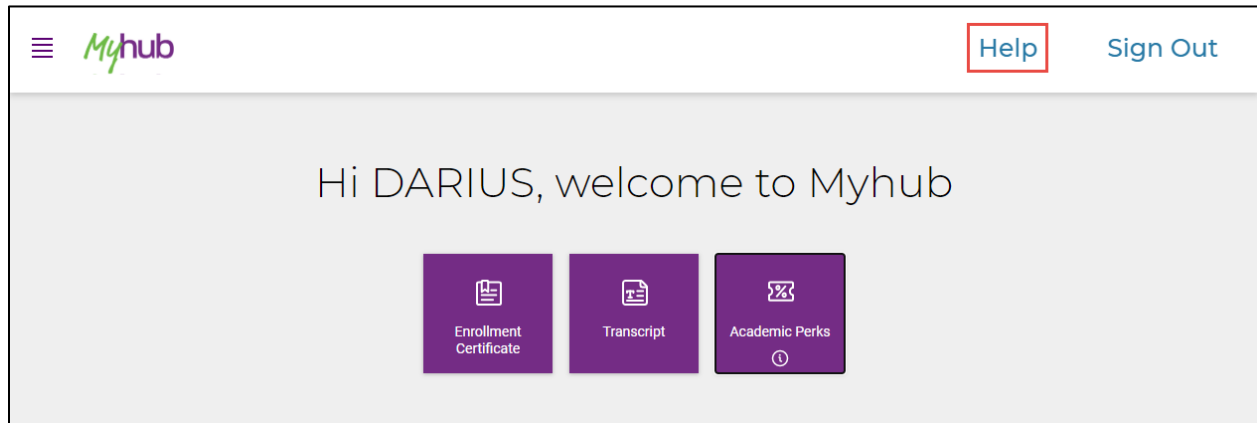
If the user earned many digital credentials hosted on Credly's Acclaim platform, the user can select "See All Credentials" to view all their public badges on the Credentials page.




The screenshot shows the Myhub user interface. At the top, there is a navigation bar with the Myhub logo, a menu icon, and links for "Help" and "Sign Out". Below the navigation bar, the main content area is titled "Credentials" with a sub-header "Last Updated on 06/25/2020". A "Sync on Credly" button is located in the top right corner of the main content area. Below the header, there is a search bar with a "Filter" dropdown and a "Quick Search" input field. To the right of the search bar, there are icons for "Grid" and "List" views, and a "Sort By: Issued on" dropdown menu. The main content area displays two credential cards. The first card is titled "Acclaim Ambassador" and features an Acclaim logo. It includes the text "Issued by: Acclaim", "Issued On: 1 April 2020", and a description: "You have been identified as someone who should receive access to the sandbox environment of Acclaim. Remember, with great power comes great responsibility.sdfsd". Below the description, there is a "Skills" section with a list of skills: iOS 7, iOS 6, Developer, Api, Badging, Java, SQL, .net, Apple Swift, Swift Programming, Swift, and iOS Swift. The second card is titled "Test Badge" and features a trophy icon. It includes the text "Issued by: NSC", "Issued On: 3 April 2020", and a description: "This is a test badge issued by the National Student Clearinghouse". Below the description, there is a "Skills" section with a single skill: Test Skill. On the right side of the main content area, there is a "FAQs" section with three questions: "How can I make my badges from Credly's Acclaim platform available in Myhub?", "How can I hide my badges?", and "Why don't I see my latest badges?". Each question has a "Learn more" link. At the bottom of the page, there is a footer with the National Student Clearinghouse logo, the copyright notice "©2020 National Student Clearinghouse. All Rights Reserved.", and links for "Contact Us", "Terms of Use", and "Privacy Policy".

Help

Users can access [Myhub's Help Center](#) by selecting the "Help" link in Myhub's header.




[Myhub's Help Center](#) provides frequently asked questions to support Myhub users.




National Student
Clearinghouse®

Help Center



What is Myhub?

Myhub is a centralized and secure online destination where learners can access all their academic records from multiple institutions held by the [National Student Clearinghouse](#). The National Student Clearinghouse envisions Myhub to be the best skills gap and attainment gap closing engine. As such, Myhub aspires to provide lifelong learners with access to their verified comprehensive learner record and reliable tools to help them make better informed decisions about career paths and proven resources for skills attainment to make their professional and personal dreams a reality.

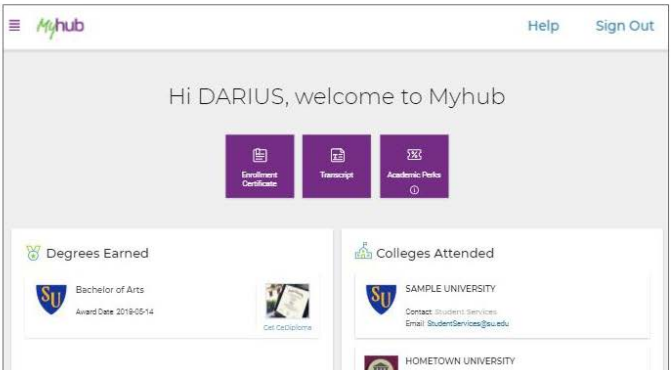


Myhub
Data powering my
education & career

General FAQs	12
Registration & Login	4
Myhub Tour	7
Credentials	3
CeDiploma	2
Transcripts	1

Couldn't Find What You Need?


+ Contact Us




Hi DARIUS, welcome to Myhub


[Credential Certificate](#) [Transcript](#) [Academic Profile](#)

Degrees Earned

 Bachelor of Arts
Award Date: 2018-05-14
[Get CeDiploma](#)

Colleges Attended

 **SAMPLE UNIVERSITY**
Contact: Student Services
Email: StudentServices@su.edu

 **HOMETOWN UNIVERSITY**