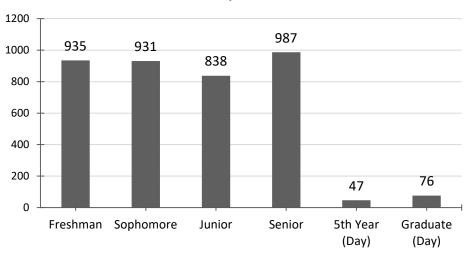
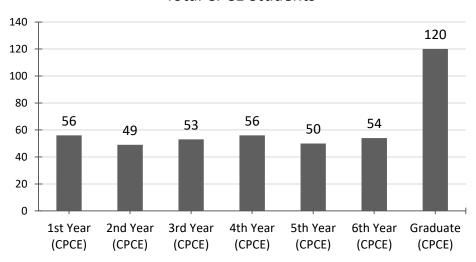


Total Institute Headcount by Class

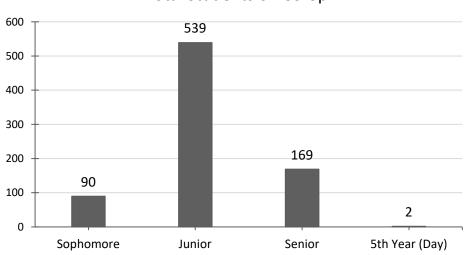
Total Day Students



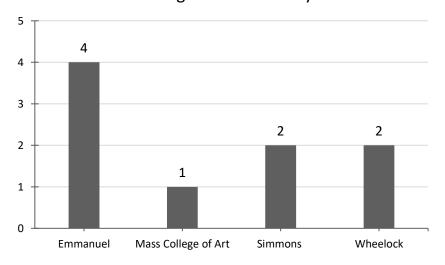
Total CPCE Students



Total Students on Co-op



Colleges of the Fenway





Total Institute Headcount by Class and Gender

Total Headcount

Class	Female	Male	Unknown	Total
1st Year (CPCE)	3	44	9	56
2nd Year (CPCE)	3	42	4	49
3rd Year (CPCE)	7	42	4	53
4th Year (CPCE)	10	44	2	56
5th Year (CPCE)	8	41	1	50
6th Year (CPCE)	13	38	3	54
Graduate (CPCE)	29	90	1	120
Freshman	186	749	0	935
Sophomore	199	732	0	931
Junior	168	670	0	838
Senior	200	787	0	987
5th Year (Day)	6	41	0	47
Graduate (Day)	34	42	0	76
Special	15	16	1	32
Total	881	3378	25	4284

Full-Time

Class	Female	Male	Unknown	Total
1st Year (CPCE)	0	3	0	3
2nd Year (CPCE)	1	4	1	6
3rd Year (CPCE)	0	8	1	9
4th Year (CPCE)	3	12	1	16
5th Year (CPCE)	1	4	0	5
6th Year (CPCE)	1	3	0	4
Graduate (CPCE)	0	0	0	0
Freshman	186	742	0	928
Sophomore	160	675	0	835
Junior	72	215	0	287
Senior	159	621	0	780
5th Year (Day)	6	38	0	44
Graduate (Day)	33	41	0	74
Special	2	0	0	2
Total	624	2366	3	2993

Part-Time

Class	Female	Male	Unknown	Total
1st Year (CPCE)	3	40	9	52
2nd Year (CPCE)	2	38	3	43
3rd Year (CPCE)	7	34	3	44
4th Year (CPCE)	7	32	1	40
5th Year (CPCE)	7	37	1	45
6th Year (CPCE)	12	35	3	50
Graduate (CPCE)	29	90	1	120
Freshman	0	7	0	7
Sophomore	3	1	0	4
Junior	0	6	0	6
Senior	1	30	0	31
5th Year (Day)	0	1	0	1
Graduate (Day)	1	1	0	2
Special	13	16	1	30
Total	85	368	22	475

On Co-op

Class	Female	Male	Unknown	Total
Sophomore	35	55	0	90
Junior	95	444	0	539
Senior	38	131	0	169
5th Year (Day)	0	2	0	2
Total	168	632	0	800

Colleges of the Fenway

College	Female	Male	Unknown	Total
Emmanuel	1	2	1	4
MCOA	0	1	0	1
Simmons	2	0	0	2
Wheelock	0	2	0	2
Total	3	5	1	9

MCOA: Massachusetts College of Art